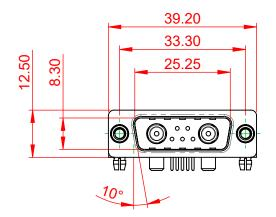
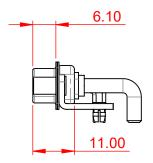
| TOLERANCE UNLESS OTHERWISE SPECIFIED | | | | |
|--|-------|--|--|--|
| .X | ±0.25 | | | |
| .XX | ±0.13 | | | |
| YYY | +0.05 | | | |

THIS IS A C.A.D. GENERATED DRAWING DO NOT MAKE MANUAL REVISIONS TO MASTER.



ISSUE NUMBER
ORIGINAL 1







MATERIAL:

HOUSING: THERMOPLASTIC POLYESTER, UL94V-0

SHELL: STEEL, TIN PLATED

CONTACT: COPPER ALLOY, 30µ GOLD PLATING

OPERATING TEMPERATURE: -55°C ~ 125°C

SIGNAL CONTACT CURRENT RATING: 5A PER CONTACT

SIGNAL CONTACT RESISTANCE: $10m\Omega$ MAX. INSULATOR RESISTANCE: $5000M\Omega$ min.

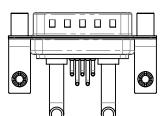
DIELECTRIC

WITHSTANDING VOLTAGE: 1000V AC rms

CONTACT CODE 40 POWER CONTACT FOOTPRINT - 13.20mm

40 IS STANDARD AS SHOWN ON SHEETS 3 & 4

CONTACT CODE 50 POWER CONTACT FOOTPRINT - 20.33mm





EDAC INC
TORONTO, ONTARIO
CANADA
YOUR CONNECTION TO QUALITY & SERVICE

THESE DRAWINGS AND SPECIFICATIONS
ARE THE PROPERTY OF EDAC INC.,AND
SHALL NOT BE REPRODUCED,OR COPIED
OR USED AS THE BASIS FOR THE
MANUFACTURE OR SALE OF APPARATUS
WITHOUT WRITTEN PERMISSION.

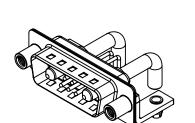
| | SW REFERENCE NO.: 629 C | ERENCE NO.: 629 COMBO ASSEMBLY | | | | | |
|---------------------------------|-------------------------|--------------------------------|--|--|--|--|--|
| | DRAWN: C.B | DATE: JAN. 01/2019 | | | | | |
| | CHECKED: | DATE: | | | | | |
| | SCALE: (IN C.A.D. 1:1) | SHEET 1 OF 4 | | | | | |
| DRAWING NUMBER: 629-7W2-650-4TD | | | | | | | |

 DRAWING NUMBER:
 629-7W2-650-4TD
 ISSUE

 PART NUMBER:
 629-7W2-650-4TD
 1



THIS SERIES FULLY CONFORMS TO THE EUROPEAN UNION DIRECTIVES 2011/65/EU FOR RoHS COMPLIANCY.



TOLERANCE UNLESS OTHERWISE SPECIFIED

.X ±0.25 .XX ±0.13

.XXX ±0.05

THIS IS A C.A.D. GENERATED DRAWING DO NOT MAKE MANUAL REVISIONS TO MASTER.



ISSUE NUMBER (1) ORIGINAL

00 2W2

(OO) o 2WK2

o(:o:

5W1

0000 3W3

0000)0 lοſ 3WK3

0...0 7W2

...0...

11W1

0(00000) 5W5

0000 9W4

000::::0

13W3

0......0 17W2

o(::::::0::::::

21W1

000000::: 13W6

000:::::000

17W5

00000000 8W8

00::::::0 25W3

O :::::::::::: O 27W2

0000000

21W4

00000000 24W7







43W2

47W1

COMBINATION D-SUB

YOUR CONNECTION TO QUALITY & SERVICE

EDAC INC TORONTO, ONTARIO CANADA

THESE DRAWINGS AND SPECIFICATIONS ARE THE PROPERTY OF EDAC INC..AND SHALL NOT BE REPRODUCED,OR COPIED OR USED AS THE BASIS FOR THE MANUFACTURE OR SALE OF APPARATUS WITHOUT WRITTEN PERMISSION.

629 COMBO ASSEMBLY SW REFERENCE NO.: DRAWN: DATE: JAN. 01/2019 CHECKED: DATE: SHEET 2 OF 6 SCALE: N.T.S ISSUE

629-7W2-650-4TD DRAWING NUMBER: PART NUMBER: 629-7W2-650-4TD TOLERANCE UNLESS OTHERWISE SPECIFIED .X ±0.25 .XX ±0.13

.XXX ±0.05

THIS IS A C.A.D. GENERATED DRAWING DO NOT MAKE MANUAL REVISIONS TO MASTER.



ISSUE NUMBER ORIGINAL

2W2 / 2WK2

3W3 / 3WK3

5W1 Male/Female

24W7 Male/Female



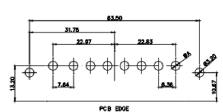




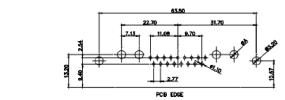


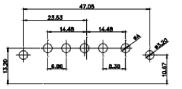
5W5 Male





7W2 Male/Female





11W1 Male/Female

27W2 Male/Female

21W4 Male/Female





8W8 Female





PCB EDGE



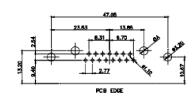
17W2 Male/Female

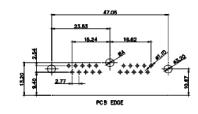
21W1 Male/Female

PART NUMBER:



30A / 3.7 40A / 4.2





COMBINATION D-SUB



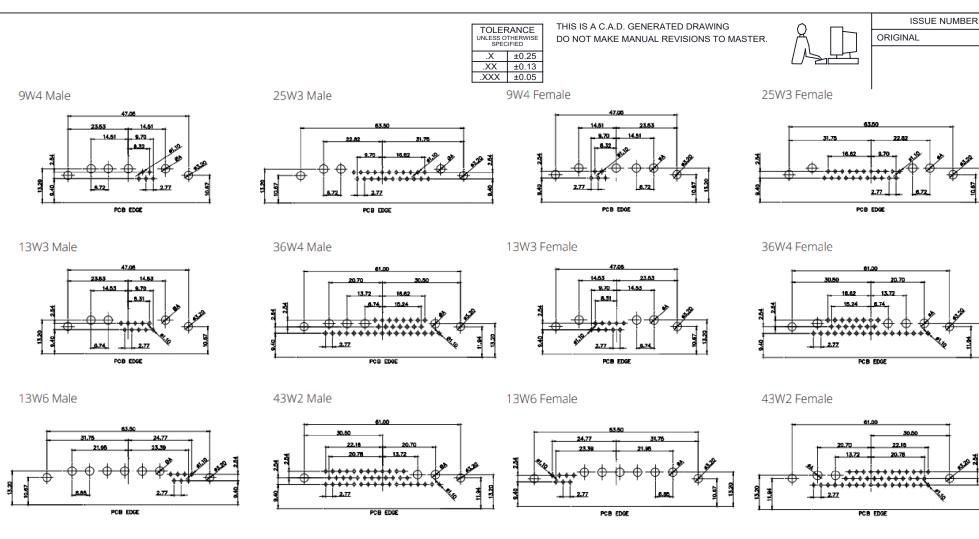
EDAC INC TORONTO, ONTARIO CANADA

THESE DRAWINGS AND SPECIFICATIONS ARE THE PROPERTY OF EDAC INC..AND SHALL NOT BE REPRODUCED,OR COPIED OR USED AS THE BASIS FOR THE MANUFACTURE OR SALE OF APPARATUS WITHOUT WRITTEN PERMISSION.

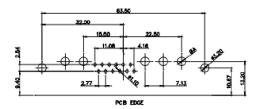
| SW REFERENCE NO.: 629 COMBO ASSEMBLY | | | | | |
|--------------------------------------|--|-------|------|-------|----|
| DRAWN: C.B | | DATE: | JAN. | 01/20 | 19 |
| CHECKED: | | DATE: | | | |
| SCALE: N.T.S | | SHEET | 3 | OF | 4 |
| DRAWING NUMBER: 629-7W2-650-4TD | | ISSUE | | | |

629-7W2-650-4TD

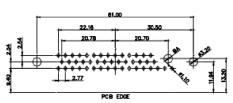
THIS SERIES FULLY CONFORMS TO THE EUROPEAN UNION DIRECTIVES 2011/65/EU FOR RoHS COMPLIANCY.



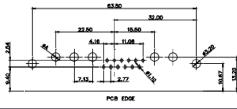




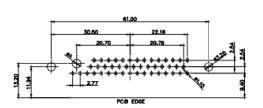
47W1 Male



17W5 Female



47W1 Female



COMBINATION D-SUB



EDAC INC TORONTO, ONTARIO CANADA

THESE DRAWINGS AND SPECIFICATIONS ARE THE PROPERTY OF EDAC INC.,AND SHALL NOT BE REPRODUCED,OR COPIED OR USED AS THE BASIS FOR THE MANUFACTURE OR SALE OF APPARATUS WITHOUT WRITTEN PERMISSION.

| SW REFERENCE NO.: 629 COMBO ASSEMBLY | | | | | |
|--------------------------------------|---------|------------------|------|-------|-------|
| DRAWN: C.B | | DATE: | JAN. | 01/20 | 19 |
| CHECKED: | | DATE: | | | |
| SCALE: N.T.S | | SHEET | 4 | OF | 4 |
| DRAWING NUMBER: | 629_7W2 | 650 - 4TF |) | | ISSUE |

DRAWING NUMBER: 629-7W2-650-4TD ISSUE PART NUMBER: 629-7W2-650-4TD

