

HEIDI-O-90

~13° x 45° oval beam optimized for Cree XP-G and XP-E. Variant with beam direction rotated 90°.

TECHNICAL SPECIFICATIONS:

Dimensions Ø 21.6 mm
Height 12.1 mm
Fastening tape, pin

Colour clear

Box size 480 x 280 x 300 mm

Box weight 10.4 kg

Quantity in Box 3264 pcs

ROHS compliant yes

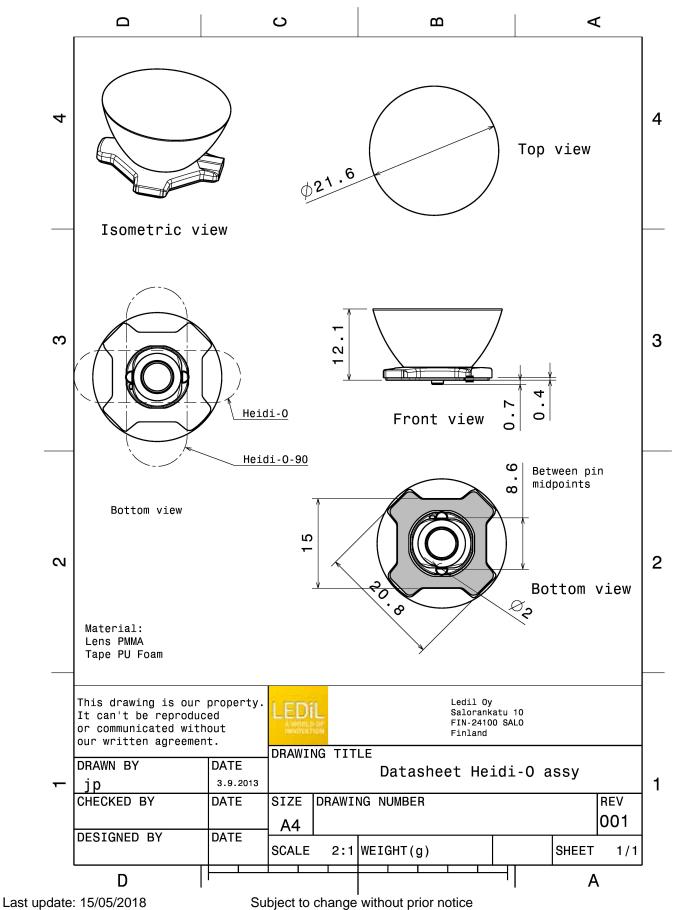
(1)



MATERIAL SPECIFICATIONS:

Component	Туре	Material	Colour
HEIDI-O-90	Single lens	PMMA	clear
HEIDI-TAPE	Tape	PU tape	black



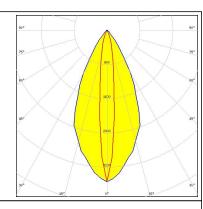


LEDiL is a registered trademark of LEDiL Oy in the European Union, USA, and certain other countries.

PHOTOMETRIC DATA (MEASURED):

CREE 💠

LED XB-D
FWHM 12.0 + 49.0°
Efficiency 87 %
Peak intensity 3.500 cd/lm
LEDs/each optic 1
Light colour White



CREE ÷

Required components:

LED XB-H
FWHM 11.0 + 52.0°
Efficiency 80 %
Peak intensity 3.200 cd/lm
LEDs/each optic 1

LEDs/each optic 1
Light colour White
Required components:



CREE ÷

 LED
 XD16

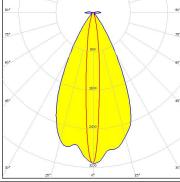
 FWHM
 11.0 + 52.0°

 Efficiency
 88 %

 Peak intensity
 3.100 cd/lm

LEDs/each optic 1
Light colour White
Required components:





CREE \$

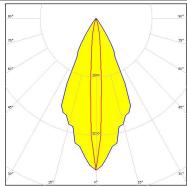
 LED
 XP-E

 FWHM
 9.0 + 50.0°

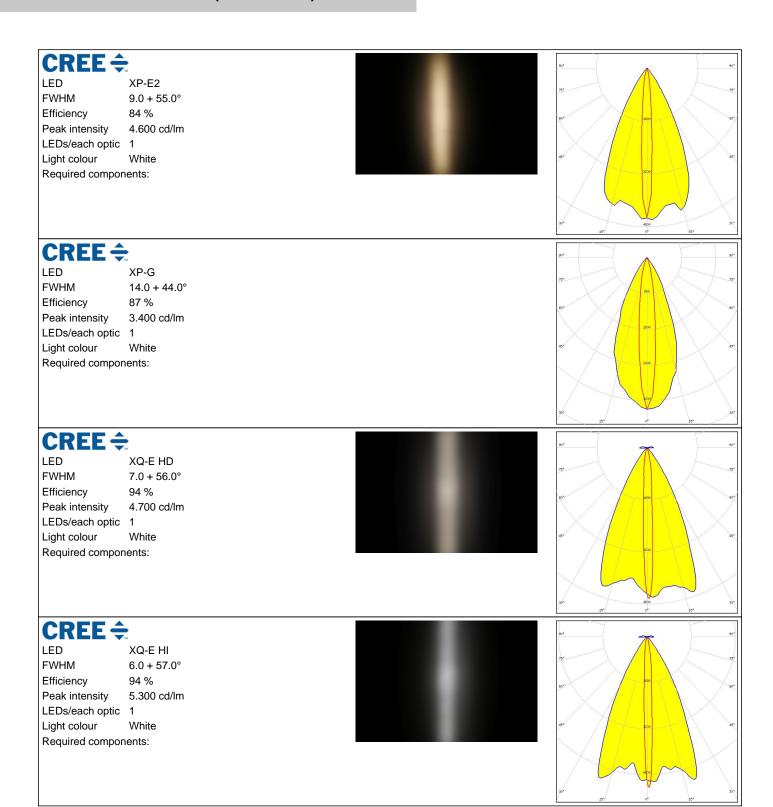
 Efficiency
 87 %

 Peak intensity
 4.200 cd/lm

LEDs/each optic 1
Light colour White
Required components:

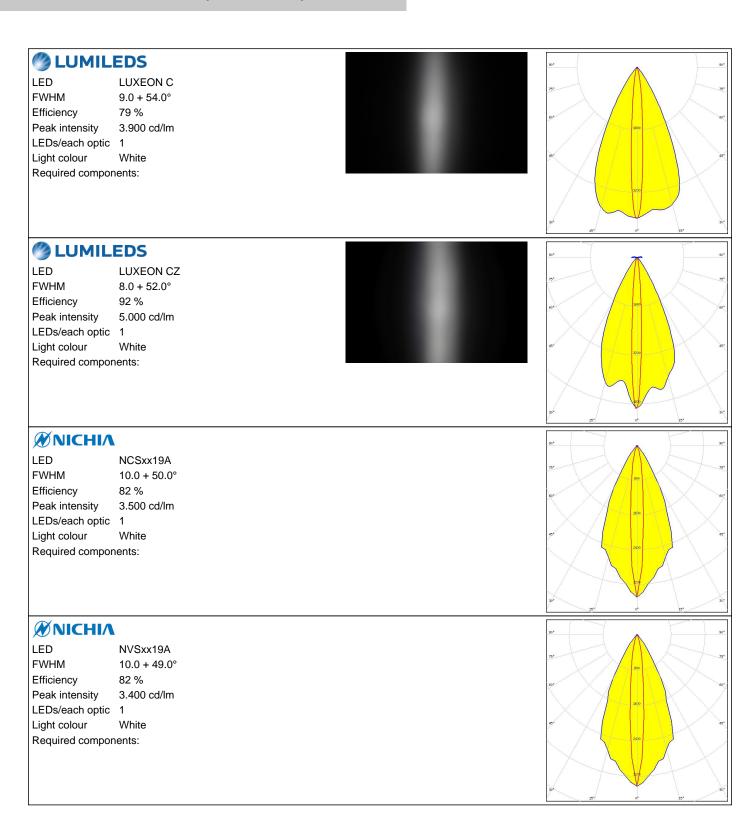


PHOTOMETRIC DATA (MEASURED):





PHOTOMETRIC DATA (MEASURED):



PHOTOMETRIC DATA (MEASURED):

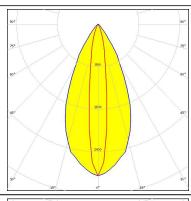
WNICHIA

LED NVSxx19B/NVSxx19C

FWHM $14.0 + 48.0^{\circ}$ Efficiency 85 % Peak intensity 2.900 cd/lm

LEDs/each optic 1 Light colour White Required components:





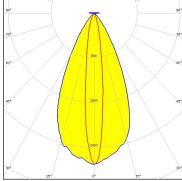
OSRAM Opto Semiconductors

LED OSLON Square CSSRM2/CSSRM3

FWHM 15.0 + 51.0° 78 % Efficiency Peak intensity 2.710 cd/lm

LEDs/each optic 1 White Light colour Required components:



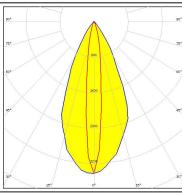


OSRAM Opto Semiconductors

LED OSLON Square EC **FWHM** $12.0 + 48.0^{\circ}$

Efficiency 86 % Peak intensity 3.400 cd/lm

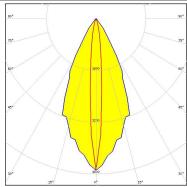
LEDs/each optic 1 Light colour White Required components:



OSRAM Opto Semiconductors

LED OSLON SSL 150 **FWHM** $9.0 + 48.0^{\circ}$ Efficiency 86 % Peak intensity 4.700 cd/lm

LEDs/each optic 1 White Light colour Required components:



PHOTOMETRIC DATA (MEASURED):

OSRAM

LED

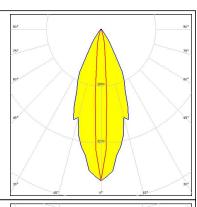
OSLON SSL 80

FWHM $9.0 + 42.0^{\circ}$

Efficiency 83 %

Peak intensity 4.300 cd/lm LEDs/each optic 1

Light colour White Required components:



LED

LH181B

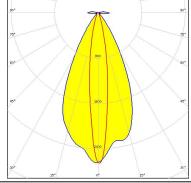
FWHM 14.0 + 51.0°

89 % Efficiency Peak intensity

2.700 cd/lm

LEDs/each optic 1

White Light colour Required components:



SAMSUNG

LED

LH351B

FWHM $13.0 + 52.0^{\circ}$

Efficiency 83 %

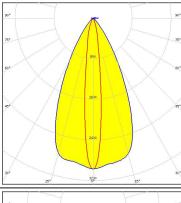
Peak intensity 3.000 cd/lm

LEDs/each optic 1

Light colour White

Required components:





SAMSUNG

LED

LH351Z


FWHM $11.0 + 54.0^{\circ}$

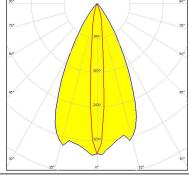
Efficiency 82 % Peak intensity 3.500 cd/lm

LEDs/each optic 1

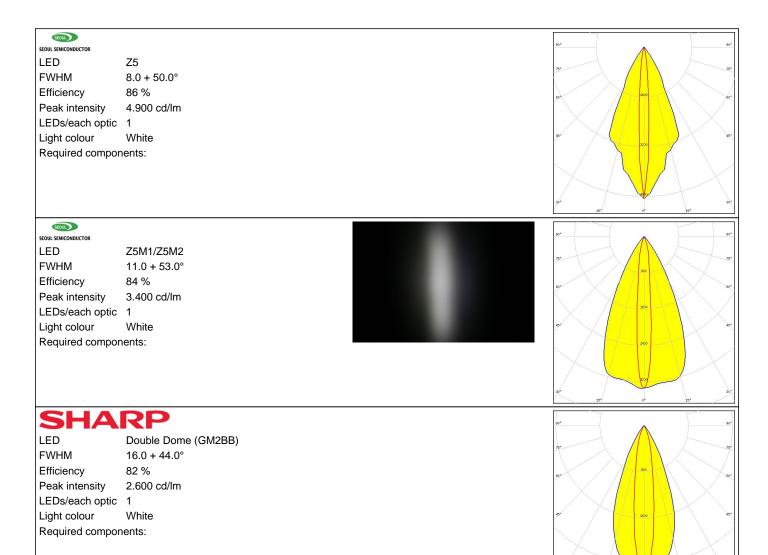
White Light colour

Required components:





PHOTOMETRIC DATA (MEASURED):



PHOTOMETRIC DATA (SIMULATED):

MUMILEDS

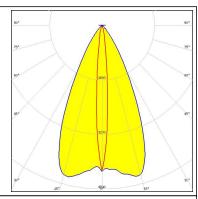
LED LUXEON SunPlus 20 Line (120 deg)

 FWHM
 9.0 + 52.0°

 Efficiency
 91 %

 Peak intensity
 4.566 cd/lm

LEDs/each optic 1
Light colour White
Required components:

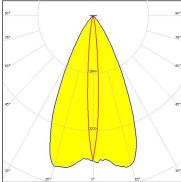


MUMILEDS

LED LUXEON SunPlus 20 Line (150 deg)

 $\begin{array}{lll} \mbox{FWHM} & 9.0 \pm 52.0^{\circ} \\ \mbox{Efficiency} & 87 \% \\ \mbox{Peak intensity} & 4.336 \mbox{ cd/lm} \end{array}$

LEDs/each optic 1 Light colour White Required components:



MUMILEDS

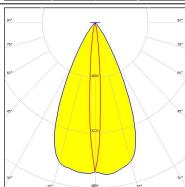
 LED
 LUXEON Z ES

 FWHM
 8.7 + 52.0°

 Efficiency
 92 %

 Peak intensity
 4.430 cd/lm

LEDs/each optic 1
Light colour White
Required components:



WNICHIA

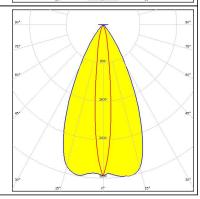
LED NVSxx19B/NVSxx19C

 FWHM
 12.0 + 52.0°

 Efficiency
 90 %

 Peak intensity
 3.206 cd/lm

LEDs/each optic 1
Light colour White
Required components:





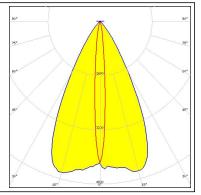
PHOTOMETRIC DATA (SIMULATED):

OSRAM Opto Semiconductors

LED OSCONIQ P 3030

FWHM 7.9 + 55.0° Efficiency 93 % Peak intensity 4.617 cd/lm

LEDs/each optic 1
Light colour White
Required components:





GENERAL INFORMATION:

NOTE: The typical beam angle will be changed by different color, chip size and chip position tolerance. The typical total beam angle is the full angle measured where the luminous intensity is half of the peak value.

MATERIALS:

As part of our continuous research and improvement processes, and to ensure the best possible quality and availability of our products, LEDiL reserves the right to change material grades without notice.

PRODUCT DATA USER AGREEMENT AND DISCLAIMER:

The measured data in the provided downloadable LEDiL Product Datasheets and Mechanical 2D-Drawings is rounded and provided as reference for planning. LEDiL Oy's optical specifications have been verified by conducting performance testing of the products in accordance with the company's quality system. The reported data are averaged results of multiple measurements with typical variation. LEDiL Oy reserves the right to without prior notification make changes and improvements to its products.

LEDiL Oy assumes neither warranty, nor guarantee nor any other liability of any kind for the contents and correctness of the provided data. The provided data has been generated with highest diligence but the provided data may in reality not represent the complete possible variation range of all intrinsic parameters. Therefore, in certain cases a deviation from the provided data could occur.

LEDiL Oy reserves the right to undertake technical changes of its products without further notification which could lead to changes in the provided data. LEDiL Oy assumes no liability of any kind for the possible deviation from any provided data or any other damage resulting from the usage of the provided data.

The user agrees to this disclaimer and user agreement with the download or usage of the provided files.

LEDIL Oy

Joensuunkatu 13 FI-24240 SALO Finland

LEDiL Inc.

228 West Page Street Suite D Sycamore IL 60178 USA

Local sales and technical support

www.ledil.com/ where_to_buy

Shipping locations

Salo, Finland Hong Kong, China

Distribution Partners

www.ledil.com/ where_to_buy