3VA5225-6ED32-1AA0

Data sheet



circuit breaker 3VA5 UL frame 250 breaking capacity class H 65kA @ 480 V 3-pole, line protection TM210, FTFM, In=250A overload protection Ir=250A fixed short-circuit protection Ii=10 x In UL489 SB (naval), 50 deg. cel. nut keeper kit on both sides

Model	
product brand name	SENTRON
product designation	Molded-case circuit breaker
product designation / according to UL file	HFAM
Product version	System protection
design of the load switch / according to UL 489 / Heating, Air Conditioning, and Refrigeration circuit breaker (HACR Type)	Yes
design of the load switch / according to UL 489 / High- Intensity-Discharge circuit breaker (HID Type)	No
design of the load switch / according to UL 489 / Switching Duty circuit breaker (SWD Type)	No
design of the overcurrent release	TM210
protection function of the overcurrent release	LI
number of poles	3
General technical data	
operating voltage / at AC / rated value	690 V
power loss [W] / maximum	58 W
Active power loss / for rated value of the current / at AC / in hot operating state / per pole	19.33 W
mechanical service life (switching cycles) / typical	20 000
Electrical endurance (switching cycles) / at AC-1 / at 380/415 V 50/60 Hz	8 000
Electrical endurance (switching cycles) / at AC-1 / at 690 V 50/60 Hz	4 000
electrical endurance (switching cycles) / at 480 V	8 000
electrical endurance (switching cycles) / at 600 V	4 000
Neutral conductors / upgradeable/retrofittable	No
ground-fault monitoring version	without
product function	
 communication function 	No
other measurement function	No
Net Weight	2.192 kg
Current	
marking / according to UL 489 / 100%-rated breaker	No
operational current	
● at 40 °C	250 A
● at 45 °C	250 A
● at 50 °C	250 A
● at 55 °C	241 A
• at 60 °C	233 A

Certificates certificate of suitability / as approval for NAVAL (no combat vessels) / supplement SB General Product Approval	Yes EMC Declaration of Conformity
certificate of suitability / as approval for NAVAL (no combat vessels) / supplement SB	
certificate of suitability / as approval for NAVAL (no	Yes
Certificates	
during storage / maximum	80 °C
during storage / minimum	-40 °C
during operation / maximum	70 °C
during operation / minimum	-25 °C
ambient temperature	
protection class IP / on the front	IP40
Environmental conditions	
product extension / optional / motor drive	Yes
Accessories	
number of CO contacts / for auxiliary contacts	0
trip indicator	No
voltage trigger	No
undervoltage release	No
product component	
Auxiliary circuit	
design of the surface / of the connections / on the bottom of the switch (N, 2, 4, 6)	silver
screw, width x thickness , max.	- 1
Type of connectable conductor cross-section, connection	25 x 8 mm
Type of connectable conductor cross-section, connection screw, width x thickness, min.	13 x 1 mm
type of electrical connection / for main current circuit	nut keeper kit on both ends
arrangement of electrical connectors / for main current circuit	Front connection
Connections	Front connection
	65 11111
depth [in] depth	3.27 in 83 mm
Width don'th fin	105 mm
width [in]	4.13 in
Height	185 mm
height [in]	7.28 in
Mechanical Design	7.00 in
	No
Adjustable response value current / lg min. Ground fault protection / tripping switchable / l2t=ON/OFF	
Adjustable response value current / lg min.	250 A 250 A
Adjustable parameters Adjustable response value current / la min	250 A
	20 NA
● at 480 V	25 kA
• at 240 V	65 kA
breaking capacity current • at 240 V	100 kA
Switching capacity according to UL 489	
Switching conscitu according to III 490	in the last chapter
design of short-should protection	circuit breaker device manual; link to be found under Service & Suppor
design of short-circuit protection	For switching power values in DC networks, see the 3VA molded case
switching capacity class of the circuit breaker	Н
Switching capacity according to IEC 60947	21074
• at 70 °C	216 A
● at 65 °C	225 A

Confirmation











Marine / Shipping

other





Information- and Downloadcenter (Catalogs, Brochures,...)

http://www.siemens.com/lowvoltage/catalogs

Industry Mall (Online ordering system)

https://mall.industry.siemens.com/mall/en/en/Catalog/product?mlfb=3VA5225-6ED32-1AA0

 $Service \& Support \ (Manuals, \ Certificates, \ Characteristics, \ FAQs, ...)$

https://support.industry.siemens.com/cs/ww/en/ps/3VA5225-6ED32-1AA0

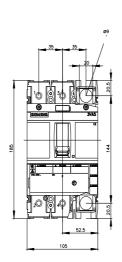
Image database (product images, 2D dimension drawings, 3D models, device circuit diagrams, ...) http://www.automation.siemens.com/bilddb/cax_en.aspx?mlfb=3VA5225-6ED32-1AA0

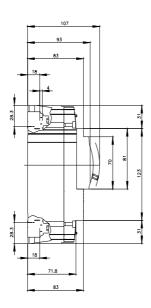
CAx-Online-Generator

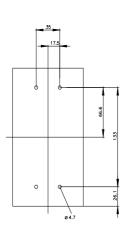
http://www.siemens.com/cax

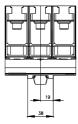
Tender specifications

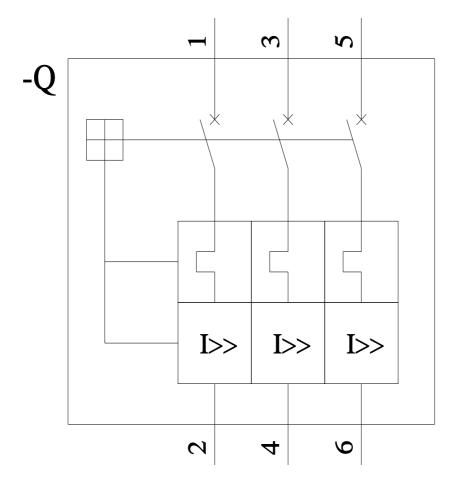
http://www.siemens.com/specifications

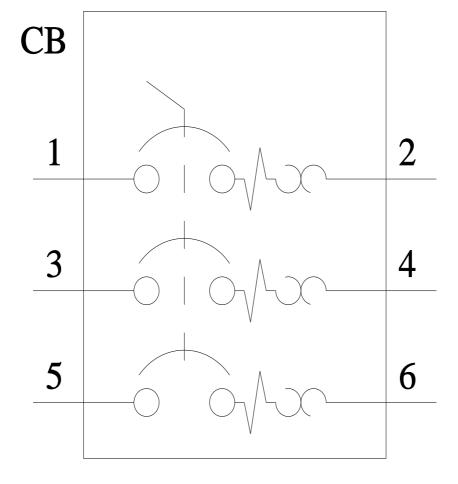












last modified: 7/15/2022 🖸