Mounting Option
.128 (3.25) Dia. Mounting Holes

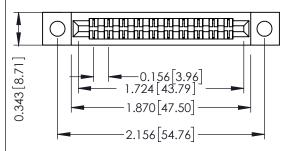
Contact Detail

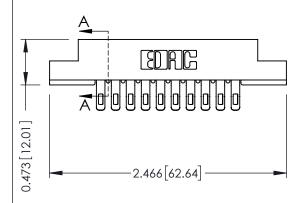
Extender Board Bend (Code 400 Contacts)
.156 [3.96] Contact Spacing x .200 [5.08] Row Spacing

THIS IS A C.A.D. GENERATED DRAWING DO NOT MAKE MANUAL REVISIONS TO MAS

A

ORIGINAL





See Accompanying Pages for:

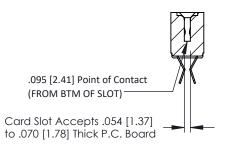
- Contact Bend Details
- Mounting Options

SECTION A-A

307 ENG MASTER

DATE: AUG. 11/09

SHEET 1 OF 3



J.LEE

307 Assembly

NTS

307 / 357 Card Edge Connector			ACAD RE
Part Number: 307-020-455-202			DRAWN:
FUIT NUTTIDET. 307-020-433-202			CHECKE
EDDE CONNECTION TO	EDAC INC	THESE DRAWINGS AND SPECIFICATIONS ARE THE PROPERTY OF EDAC INC., AND SHALL NOT BE REPRODUCED, OR COPIED OR USED AS THE BASIS FOR THE MANUFACTURE OR SALE OF APPARATUS WITHOLITE WEITEN SPEMISSION	SCALE:
	TORONTO, ONTARIO CANADA		DRAWING
	OHALITY & SERVICE		;



