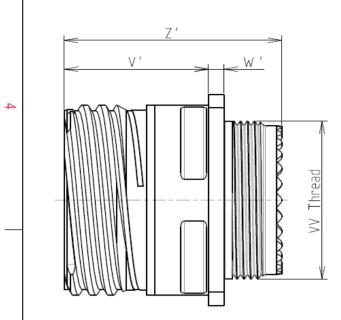

т	۵	н <b>п</b>	m	C C







LAYOUT SHOWN AS

Keying Shown as example

## CHARACTERISTICS

ယ

 $\sim$ 

-Mass

BASIC SERIES:

SHELL SIZE : 15

Н

SHELL TYPE : Square Flange Receptacle

CONTACT TYPE : Standard Crimp Contact

PLATING : J = Olive drab Cadmium

-Standard : Based on MIL-DTL-38999 Series III

-Shell Material	: Composite			
-Shell Plating	: Olive drab Cadmium			
-Insulator	: Thermoplastic			
-Contacts	: Copper Alloy			
-Seals & Grommet	: Silicon Elastomer			
-Contact Plating	: Gold over copper Alloy 0.8µm minimum			
-Durability	: 500 Mating cycles			
-Delivered with Souriau contacts and Accessories				
-Temperature Range	: -65°C to +175°C			
-Salt Spray	: 2000 hours			

: 17.1 g ± 10%

8D 0

G

15

J

97

А

F

А

Commenter dimension			
Connector	Connector dimension		
Dim	Nominal		
Р	3.25±0.2		
РР	4.39±0.2		
R1	24.61		
R2	23.01		
S	31±0.3		
V'	19.5+1.4/-0		
W'	2.1/3.65		
Ζ'	32 Max		
VV THREAD	M22x1-6g		


**ORIENTATION : A** 

CONTACT TYPE : PIN(500 Matings)

Е

CONTACT LAYOUT : 15-97

SOURIAU shall not be liable for a due to a use of the Products the Specifications issued by either (professional recommend



σ		A			
				4	
S EXAMPLE	3			3	
any non-conformi					
er of the Parties or	which does not comply with of the Parties or by a third party ation, technical notice.)				
Intry Jurisc	diction & Cont Not Listed	rol List		2	
.5J97AA	J97AA				
	CUSTOME		MOD N°		
ite Receptac	e Receptacle 8D series				
ar		PROJECT			
		<b>59</b> cument is the prop	perty of	1	
I.COM	COM This document is the property of SOURIAU it must not be reproduced or communicated without permission				
U DRG N°			SHEET		
5J97AA-C B		A	1/2	J	
_					

	<b>工</b>	۵	וד	m		0
		Contact Layout				Panel Cutout
4		$\begin{array}{c} \bullet \\ \bullet $			1	SQUARE FLANGE RECEPTACLE (TYPE 0) REAR MOUNTING
	Contact position ID         Locat (mm)           A         +065 (1.65)           B         +.178 (4.52)           C         +.230 (5.64)           D         +.178 (4.52)           E         +.065 (1.65)           F        089 (2.26)	Y-axis         position         X-axis         Y-axis           (mm)         ID         (mm)         (mm)           +.234 (5.94)         G        207 (5.26)        095 (2.41)           +.178 (4.52)         H        234 (5.94)         +.005 (1.65)          023 (0.58)         J        178 (4.52)         +.178 (4.52)          178 (4.52)         K        065 (1.65)         +.234 (5.94)          234 (5.94)         L        047 (1.19)         +.081 (2.06)          235 (5.97)         M         +.047 (1.19)        081 (2.06)			∑ ₹	
	Shell Arrangement Nu size no. cc 15 -97	Imber of Size Service Contact Supersedes ontacts contacts rating location 4 16 I C.G.L.M All others MS20052-97	_			Dim ØA
ω						ØAA R1 ØT
	_				<b></b>	
	9					SOURIAU shall not be liable for any due to a use of the Products whi the Specifications issued by either of (professional recommendati
N						Country FR
					A 12-10-20	PN: 8D015J
					ISS DATE Designed By:	Latest modification - by Date:
					TITLE	Composite
<u> </u>					SCALE NA	General linear Tolerances: ±
					SOURIA	U WWW.SOURIAU.C
				_	FORMAT A3	SOURIAU 8D015J9
	Н	G	F	E	D	C

